Off-line Electron Seeding Validation - Update

Caleb Fangmeier Ilya Kravchenko, Greg Snow

University of Nebraska - Lincoln

EGamma Reco/Comm/HLT Meeting — February 16, 2018



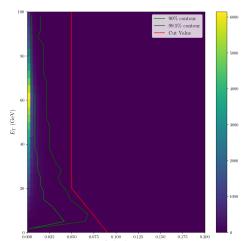


Introduction

- Our goal is to study seeding for the off-line GSF tracking with the new pixel detector
- Specifically, we want to optimize the new pixel-matching scheme from HLT for use in off-line reconstruction.
- ► This Talk:
 - ► Show the effect of linearly scaling matching windows up and down
 - ► Show first set of **optimized** windows
 - Next steps
- ► Full set of results is available here https://eg.fangmeier.tech/seeding_studies_2018_02_15_12/output/

$\delta\phi$ Residuals

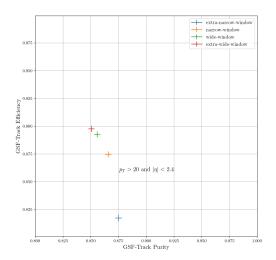
- ▶ Distribution of $\delta \phi$ residuals for first matched hits in truth-matched seeds where the hit was in BPIX-I.1
- ➤ Truth-matching requires sufficient (75%) matched hits with a sim-track as well as less than 10% energy discrepancy between super-cluster and sim-track.
- ► Differential in *E*_T of the matched super-cluster
- Red line shows the default (aka HLT) window.
- Contour lines are biased by the matching cut necessarily being applied before deriving the contours.



Cut windows are specified as functions of E_T for $\delta \phi$, and $\partial R/z$ for the first, second, and third matched hits.

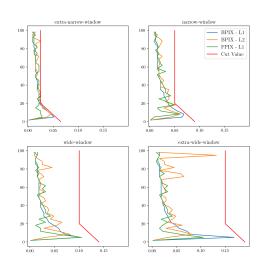
LINEAR SCALING OF WINDOWS

- Modified windows with uniform scaling
 - ► x0.5(extra-narrow)
 - ► x1.0(narrow)
 - ► x2.0(wide)
 - ► x3.0(extra-wide)
- ► Uniform scaling draws out a clear curve in efficiency v. purity.
- ► But can we do better? Find windows with points above the



FINDING MORE OPTIMAL WINDOWS

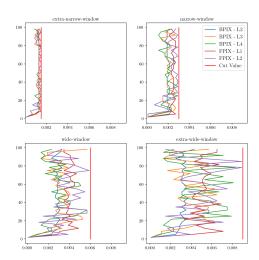
- Figure: first-hit $\delta \phi$ 99% contours for all relevant pixel regions.
- ► Procedure: Select a cut that tends to reasonably follow the 99% contours in the extra-wide windows.
- Repeat this for each of the six windows.
- ► In this case, the narrow window seemed appropriate so this particular window was unchanged.



¹meaning the subdetectors that have a substantial portion of first hits

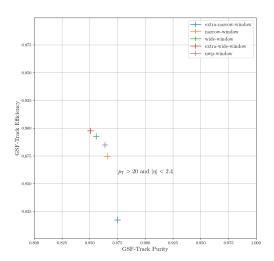
FINDING MORE OPTIMAL WINDOWS - 2

- Figure: second-hit $\delta \phi$ 99% contours for all relevant pixel regions.
- Quite low statistics in some regions + looking at tails of distribution results in high variability
- ➤ Despite this, estimate an appropriate cut to be 0.005



Proposed New Working Point Performance

- ► New working point sets slightly above the linear-scaling curve
- Hints that better performance is achievable, but it's not obvious how to achieve
- Many ways to vary parameters...



Outlook

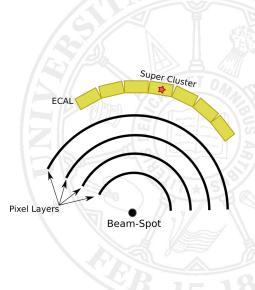
- ► Next steps
 - ▶ Testing with an complementary dataset (currently looking at $Z \rightarrow ee$ only)
 - Possibly breaking down windows sizes in η (code supports this, but is currently unused).
- ► Other Thoughts
 - ▶ What is an appropriate working point, and what performance can be deemed adequate?
 - Are there different figures-of-merit that must be balanced (cpu performance, specific background rejections.)?



- Sim-Track A track from a simulated electron originating from the luminous region of CMS (beam-spot +- 5σ)
- ► ECAL-Driven Seed A seed created via a matching procedure between Super-Clusters and General Tracking Seeds (Either from ElectronSeedProducer or ElectronNHitSeedProducer)
- ► GSF Track A track from GSF-Tracking resulting from an ECAL-Driven Seed
- Seeding Efficiency The fraction of Sim-Tracks that have a matching ECAL-Driven Seed (based on simhit-rechit linkage)
- GSF Tracking Efficiency The fraction of Sim-Tracks that have a matching GSF Track (again, based on simhit-rechit linkage)
- ► ECAL-Driven Seed Purity The fraction of ECAL-Driven Seeds that have a matching Sim-Track
- ► **GSF Tracking Purity -** The fraction of **GSF Tracks** that have a matching **Sim-Track**

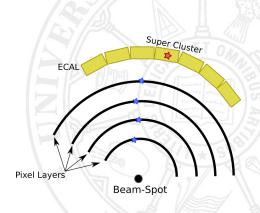
Triplet Electron Seeding - Setup

 Begin with ECAL super cluster and beam spot



Triplet Electron Seeding - Introduce Seed

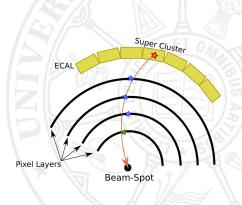
- ► Now, examine, one-by-one seeds from general tracking*
- Note that we do not look at all hits in an event, but rather rely on general tracking to identify seeds.



^{*}initialStepSeeds, highPtTripletStepSeeds, mixedTripletStepSeeds, pixelLessStepSeeds, tripletElectronSeeds, pixelPairElectronSeeds, stripPairElectronSeeds

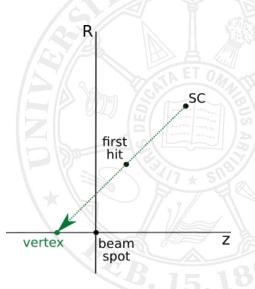
Triplet Electron Seeding - Match First Hit

- Using the beam spot, the SC position, and SC energy, propagate a path through the pixels.
- Next, require the first hit to be within a $\delta \phi$ and δz window. ($\delta \phi$ and δR for FPIX)
- δz window for first hit is huge as SC and beam spot positions give very little information about z.



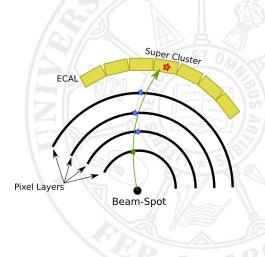
Triplet Electron Seeding - Extrapolate Vertex

- Once we have a matched hit, use it with the SC position, to find the vertex z.
- Vertex x and y are still the beam spot's.
- ▶ Just a simple linear extrapolation.



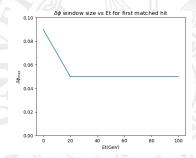
TRIPLET ELECTRON SEEDING - MATCH OTHER HITS

- Now forget the SC position, and propagate a new track based on the vertex and first hit positions, and the SC energy.
- Progress one-by-one through the remaining hits in the seed and require each one fit within a specified window around the track.
- Quit when all hits are matched, or a hit falls outside the window. No skipping is allowed.
- However, layer skipping is not ruled out if the original seed is missing a hit in a layer



Triplet Electron Seeding - Window Sizes

- ► The $\delta \phi$ and $\delta R/z$ windows for each hit are defined using three parameters.
 - ► highEt
 - ► highEtThreshold
 - lowEtGradient
- From these, the window size is calculated as highEt + min(0, Et − highEtThreshold) * lowEtGradient.
- For the first hit, these parameters for the $\delta\phi$ window are,
 - ► highEt = 0.05
 - ▶ highEtThreshold = 20
 - ▶ lowEtGradient = -0.002



These parameters can be specified for each successive hit, and in bins of η , so optimization is a challenge!

Triplet Electron Seeding - Handle Missing Hits

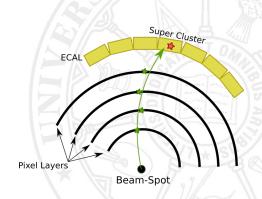
- Finally, calculate the expected number of hits based on the number of working pixel modules the track passes through.
- Require exact¹ number of matched hits depending on the expected number of hits.

► If
$$N_{\text{exp}} = 4$$
, require $N_{\text{match}} = 3$

• If
$$N_{\text{exp}} < 4$$
, require $N_{\text{match}} = 2$

- If the seed passes all requirements, all information, including
 - ► Super cluster
 - ► Original Seed
 - Residuals (For both charge hypotheses)

are wrapped up and sent downstream to GSF tracking



¹Exact, rather than minimum to deal with duplicate seeds in input collection. Could switch to minimum with offline cross-cleaned seeds.